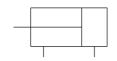


MGP-Z, Compact Guide Cylinder MGPM20TF-30Z

Datasheet

At SMC we have 'rolled' out an upgrade of our MGP Series guide cylinder, which is now smaller and boasts new features. The new MGP-Z is testament to our commitment to invest in ongoing research and development to refine and improve the performance and functionality of SMC products. The MGP-Z is up to 17% lighter and offers space savings thanks to shorter guide rods, without impacting on the variety of functions, robustness and quality performance of the original series. Another recent key development feature is that round auto switches can now be fitted directly onto the MGP-Z cylinder, removing the need for mounting brackets and reducing labour costs. The common issue of incorrectly positioned auto switches is also mitigated when using SMC's two colour indication solid state auto switch, D-M9*W. The MGP-Z has many standard feature options including three types of bearings, four mount designs, piping from two directions and offers cooper and fluorine free versions. Suitable for many industries including General Automation and Car, it has several applications including smooth pusher and lifter, lateral load by acting as a stopper where shock is applied, or minimising plate displacement.



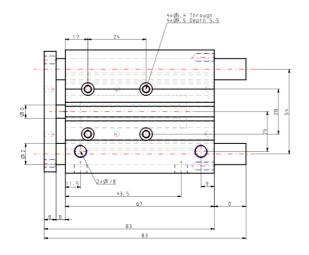
Double-acting, single-rod cylinder

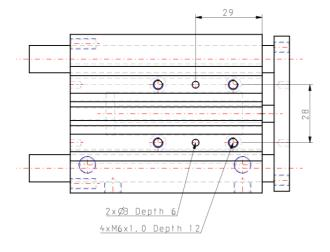
Standard specifications

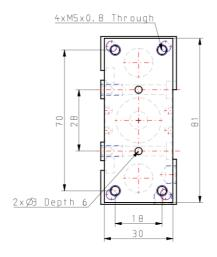
M (Slide Bearing)
Ø20 mm
TF [G]
Without Stable Lubrication Function
30
No Switch
0.5m [Or None in the Case of No Switch]
2 pcs. [Or None in Case of No Switch]
None

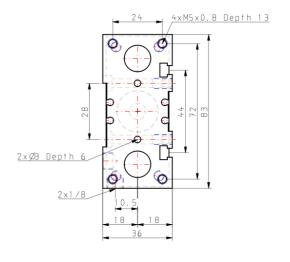
Pressure medium	Compressed air
Maximum temperature of pressure medium	60 °C
Minimum temperature of pressure medium	-10 °C (No freezing)
Maximum operating pressure	1.0 MPa
Minimum operating pressure	0.1 MPa
Proof pressure	1.5 MPa
Maximum ambient temperature	60 °C
Minimum ambient temperature	-10 °C (No freezing)
Numbero of pneumatic connections	4 pcs.
Pneumatic input connection	G 1/8
Pneumatic exhaust connection	G 1/8
Mode of operation of drive	Double acting
Theoretical cylinder force, advance stroke (at 0.5 MPa)	157 N
Theoretical cylinder force, return stroke (at 0.5 MPa)	118 N
Maximum piston speed	500 mm/s
Type of cushioning	Rubber bumper on both ends
Non-rotating accuracy of plate	± 0.06 °
Weight	0.670 Kg

Dimensions





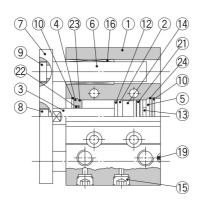







Constructions

MGPM12 to 25



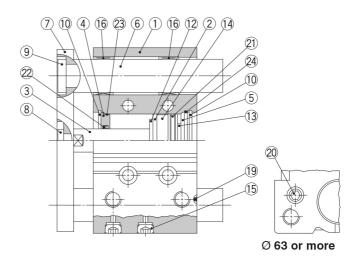


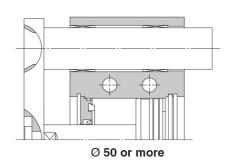
 \emptyset 12 to \emptyset 25 50 stroke or less



Ø 12 to Ø 25 Over 50 stroke

MGPM32 to 100





Component Parts

No.	Description	Material	Note		
1	Body	Aluminium alloy	Hard anodised		
2	Piston	Aluminium alloy			
3	Piston rod	Stainless steel	Ø 12 to Ø 25		
		Carbon steel	Ø 32 to Ø 100 Hard chrome plat		
4	Collar	Aluminium alloy	Chromated		
5	Head cover	Aluminium allov 🖟	Ø 12 to Ø 63	Chromated	
	nead cover		Ø 80, Ø 100	Painted	
6	Guide rod	Carbon steel	Hard chrome plating		
7	Plate	Carbon steel	Nickel plating		
8	Plate mounting bolt	Carbon steel	Nickel plating		
9	Guide bolt	Carbon steel	Nickel plating		
10	Retaining ring	Carbon tool steel	Phosphate coated		
11	Retaining ring	Carbon tool steel	Phosphate coated		
12	Bumper A	Urethane			
13	Bumper B	Urethane			
14	Magnet	_			
15	Plug	Carbon steel	Ø 12, Ø 16	Nickel plating	
15	Hexagon socket head plug	Carbon Steel	Ø 20 to Ø 100	Mickel plating	
16	Slide bearing	Bearing alloy			

^{*:} A felt is not installed on the slide bearing.

Component Parts

No.	Description	Material	Note		
17	Ball bushing				
18	Spacer	Aluminium alloy			
19	Steel ball	Carbon steel	Ø 12 to Ø 50		
20	Plug	Carbon steel	Ø 63 to Ø 100	Nickel plating	
21*	Piston seal	NBR			
22*	Rod seal	NBR			
23*	Gasket A	NBR			
24*	Gasket B	NBR			

Replacement Parts/Seal Kit

Bore size [mm]	Kit no.	Contents	Bore size [mm]	Kit no.	Contents
12	MGP12-Z-PS	Set of	40	MGP40-Z-PS	Set of
16	MGP16-Z-PS	nos.	50	MGP50-Z-PS	nos.
20	MGP20-Z-PS	above	63	MGP63-Z-PS	above
25	MGP25-Z-PS	21), 22,	80	MGP80-Z-PS	21), 22,
32	MGP32-Z-PS	23, 24	100	MGP100-Z-PS	23, 24

^{*:} Seal kit includes $\ensuremath{\mathfrak{D}}$ to $\ensuremath{\mathfrak{D}}$. Order the seal kit, based on each bore size.

^{*:} Since the seal kit does not include a grease pack, order it separately.

Grease pack part number: GR-S-010 (10 g)



Additional information

Catalogue

MGP-Z-Dd_EU.pdf

Specifications are subject to change without prior notice and any obligation on the part of the manufacturer.